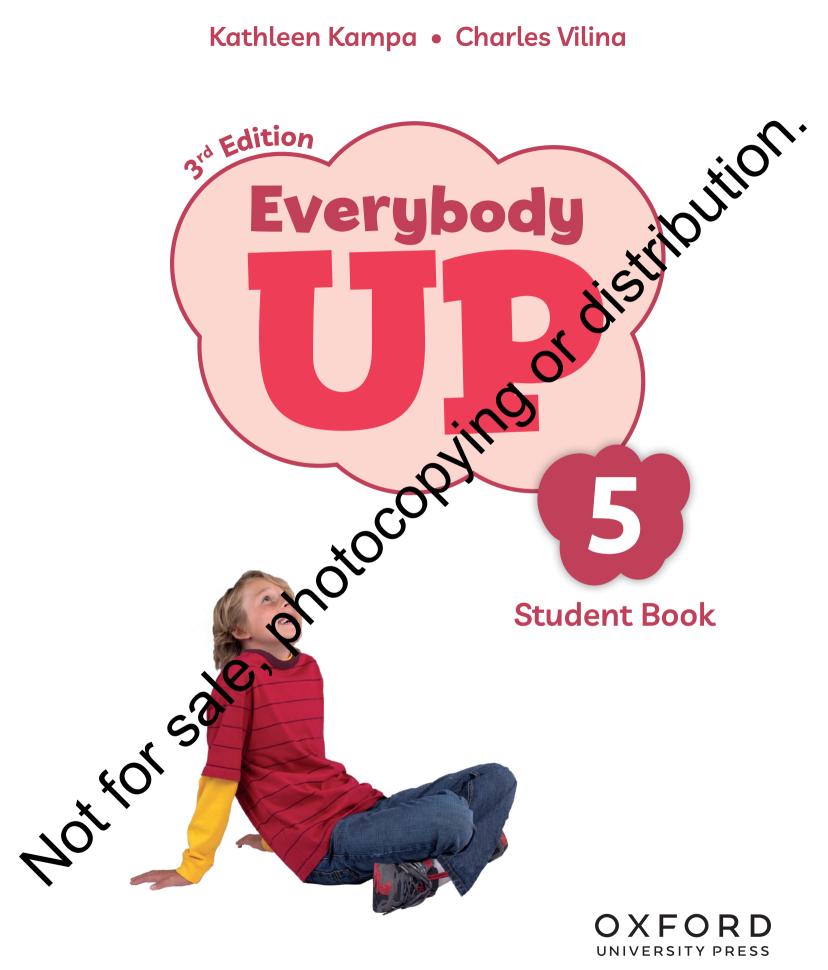
Kathleen Kampa • Charles Vilina



Syllabus

Welcome page 4	Africa is east of South America.	
	Lesson 1	Lesson 2
1 Vacation page 6	Activities: act in a play, learn how to dive, ride a roller coaster, read a lot of books, win a competition, sleep late • What did she do when she was on vacation? She acted in a play.	Feelings: relaxed, nervous, confident, shy, wide-awake, sleepy • How did you feel when you rode a roller coaster? I felt relaxed, but she felt nervous.
2 Camping page 16	In the Woods: study insects, identify trees, pick wild strawberries, find animal tracks, explore a cave, collect leaves • What was she doing in the morning / afternoon? She was studying insects.	Making Camp: set up the tent, by ld & campfire, roast fish, tell stories, put out the campfire, look at the stars • When I arrived at the campfite, the was setting up the tent. • What were you doing when you saw the deer? I was setting up the tent
3 Class Party page 28	Planning a Party: order pizzas, bake cupcakes, bring fruit juice, choose the music, make decorations, buy balloons • What will he do? He'll order pizzas.	Starting a Party: pour the juice, serve the pizzas, set up the music blow up the balloons, put up the decorations, put out the cupcakes • Will she pour the juice? Yes she will. / No, she won't. • Who we spour the juice? He will.
The Amazon Rainforest page 38	Comparisons: colorful macaw, plain egret, dangerous jaguar, friendly river dolphin, energetic spider monkey, calm sloth The macaw is more colorful than the egret. Is the macaw more colorful/plainer than the egret. Yes, it is./No, it isn't.	omparisons: easy puzzle, difficult puzzle, omfortable sandals, uncomfortable sandals, cheap bracelet, expensive bracelet This puzzle is the easiest one here. Which sandals are the most comfortable? These sandals.
5 Busy Students page 50	Activities: wash my hair, take a shover, loss my teeth, check my calendar, pack my school has, ir n my clothes • Do you wash your hair before you to bed? Yes, I always do. / No, I never do	Adverbs: slowly, quickly, carefully, carelessly, quietly, loudly Is he walking slowly or quickly? He's walking slowly.
6 Making Things page 60	Quantities: a cup of flour, a half cup of water, a quarter cup of salt, a tab espoon of cooking oil, a teaspoon of labing coda, a drop of food coloring How much flour be he need? He need a drop of flour. Does shring e enough flour? Ye she wes. / No, she doesn't.	Supplies: aprons, toothpicks, paper clips, cardboard, masking tape, modeling clay • How many aprons do we/they have? We/They have three/a few/a lot of aprons. • How much cardboard do we/they have? We/They have six sheets of/a little/a lot of cardboard.
7 World Travel page 72	Countries: India, Italy, Kenya, New Zealand, the UK, Peru Ve been to India. I've never been to Italy. Has she ever been to India? Yes, she has. / No, she hasn't.	Experiences: go rafting, ride a camel, climb a mountain, hike in a rainforest, see the pyramids, go scuba diving He has gone rafting, but he hasn't ridden a camel. Has she gone rafting before? Yes, she has. / No, she hasn't.
Computers page 82	Using Computers: turn on the computer, turn off the computer, turn up the volume, turn down the volume, log in to the website, log out of the website I've just turned on the computer. Has he turned on the computer yet? Yes, he has. / No, he hasn't.	Using Computers: upload the photos, print the photos, download the music, play the music, write the email, send the email He's already written the email, but he hasn't sent it yet. Has she uploaded the photos yet? Yes, she's uploaded them. / No, she hasn't uploaded them.
Word List	pages 94-96	

Classroom Language: • How do you say this in English? • Could you say that again, please? • May I go to the restroom? May I get a drink of water? Lesson 3 Lesson 4 YLE **Reading:** The Surfing Lesson Travel and Trade: silk, goods, Check Up: difficult, ruler, return, become famous • Come on! Let's learn how to surf. page 14 No, thanks. I'd rather play video games. / • What did Marco do when he was 17? He started his travels on the Silk Road. Sounds fun. I'm tired of playing video games. Skills Bonu OK. / Great! page 15 Value: Enjoy new challenges. 1-2 paaes **Reading:** The Cave Plants: oxygen, seed, size, root, underground, stem 26-27 • Which way is the campsite? • Which parts of the plant are these? It's that way. / Sorry, I don't know. Thanks a lot! / Thanks, anyway. Those are the seeds. What do they do? Value: Be helpful. ae 25 They grow and become new plants. Celebrations: celebrate, season, Reading: It's Not Safe! Check Up: tradition, delicious, children, • We're out of juice. Could you get some more? page 36 samba parade Sure, no problem. / I can't right now. I'm busy. • What will people in Japan do in the Thanks. / That's OK. Skills Bonus: They'll celebrate Children's E Value: Be safe. Units page 37 3-4 Reading: A New Snowboard Biomes: natural com pages Check Up: freshwater, desert, fol I want that one. 48-49 page 46 grassland, tundra How about this one instead? It's cheaper. / Good choice! Which biome Skills Bonus: Value: Be patient. Which an page 47 ins, and fish. Whal **Reading:** The Recital alth: successful, exercise. Health Check Up: , balanced meal, habit, early Are you ready for your recital? page 58 w often do you go for a walk? No, I'm not. I still need to practice. / Yes, I think so. I practiced all week. sometimes go for a walk. **Skills Bonus:** Value: Be responsible. Units page 59 5-6 Reading: Where's the Parthenon? The Pyramids: take, farmer, artisan, pages Check Up: Math move, pull, site • Did we bring the map? 70-71 page 68 • How many people did it take to build the I don't remember. / I'm not sure. I remember. It's under the se Great Pyramid of Giza? **Skills Bonus:** Never mind, I found it. It took around thirty thousand people. page 69 Value: Be prepared. Reading: A New Friend Explorers: high, reach, British, Check Up: leave, grateful, lead Do you like sk page 80 at it. Could you show me how? / • What happened in 1924? Mallory and Irvine tried to reach the top Skills Bonus: Sure (Cool! Nt's go skateboarding after school. of Mount Qomolangma. Units page 81 riendly. 7-8

Reading: Just a Minute

Are you almost done with the computer?
 Just a minute. / Yes, I just finished. Go ahead and use it.

OK. Let me know when you're done. / Thanks!

Value: Be fair.

Energy: energy, source, wind turbine, electricity, dam, solar panel

 What have scientists designed to make electricity from wind? They have designed wind turbines.



Check Up: page 90

Skills Bonus:

pages

92-93

Camping

Lesson 1 In the Woods

- A Listen, point, and say. (1) 22
 - 1 study insects
- 2 identify trees
- 4 find animal tracks
- **6** explore a cave
- 3 pick wild strateburnes
 6 collect leaves

 picture

Listen and number. Then talk about the picture













Unit

What was she doing in the morning? What was she doing in the afternoon?

She was studying insects.

study → studying identify → identifying pick → picking

explore → exploring find → finding collect → collecting













Listen, ask, and answer. Then practice



wasn't = was not

Was he studying insects in the

morning? afte noon Yes, he was.

No, he wasn't. He was identifying trees.













E Look at Cint, ask, and answer.





Was she finding animal tracks in the morning?

> No, she wasn't. She was collecting leaves.



What were you doing this morning? Talk with your partner.







talk about outdoor activities in the past.





Lesson 2 **Making Camp**

- A Listen, point, and say. (1) 26
 - 1 set up the tent
- 2 build a campfire
- 3 roast fish

- 4 tell stories
- 5 put out the campfire 6 look at the stars
- B Listen and say. Then practice. (1) 27





She was setting up the tent when I arrived at the campsite. When I arrived at the campsite, she was setting up the to

HIOULION

build → building

roast → roasting

tell → telling

put → putting

look → looking





C Listen, ask, and answer. Then practice. 🕠 🙉





Unit

What were you doing when you saw the deer? I was setting up the tent.







D Listen and read. Then answer the questions

Star Camp

When I was on vacation, I went to a camp where boys and girls look at the stars. At the campsite, a boy named Jason was setting u his tent. I asked him what he was learning about the stars.

"I'm learning their names and how to star map," said Jason. "It's a ot

"When is the best time to look at the stars?" I asked.

"The best time t k is late at night, when it's clear and not boudy," said Jason.



- 1. What was Jason doing at the campsite?
- 2. What is Jason learning about the stars?
- **3.** When is the best time to see stars?

Add quotation marks.

Hi. Welcome to the campsite! I said.

I want to explore the cave, said Karen.

3. How many leaves did you collect?

Stills Tip

Use quotation marks to show when someone is speaking.

Look at B . What were they doing at night?

I can ...

talk about camping activities in the past.



Lesson 3 Reading

A Talk about the pictures. Then listen and read. 📢 🔞





The Cave

Danny and Mike are studying insects when they find some animal tracks. They follow the tracks to a cave. Mike takes out his flashlight and looks inside.

"Let's explore it!" says Danny. In the cave, they find more tracks. They see brown spiders, green frogs, and black ants.

The boys walk for a long time. They start to worry, but then Mike sees a way out.

"Look, Danny!" says Mike. "We should go back to the campsite."

The boys are hungry and tired. They look around but can't tell where they are.

"I think we're lost!" says Danny.

Then they hear something behind them.

"Hi, Danny. Hi, Mike," says Emma. Whe were you all day?"

"Emma! Julie!" the boys shout

"We got lost!" says Mike. ch way is the campsite?"

"It's that way," says plies "We'll go with you."

asks Mike. "Thanks a lot!







"Not really," says Emma. "Look over there!" Emma points to some trees. Mike and Danny look. The campsite is right in front of them!



B Who said it? Read and circle.

- 1. "Let's explore it!"
 - a. Emma
 - b. Danny
 - c. Julie
- 2. "Where were you all day?"
 - a. Danny
 - b. Emma
 - c. Mike

- 3. "Which way is the campsite?"
 - a. Mike
 - b. Julie
 - c. Emma
- 4. "We'll go with you."
 - a. Julie
 - b. Mike
 - c. Danny

or distribution



Which Way Is the Coffee SI

Which way is the coffee shop? Otoco

It's that way.

Thanks a lot!

Which way is Mexico?

Sorry, I don't kno

way is the city zoo?

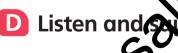
It's over there.

We'll go with you.

Thank you! Thank you! Thank you!

Thanks a lot!









It's that way.

Thanks a lot!

Look at A. How do the boys feel when they get lost?



Sorry, I don't know.

Thanks anyway.

I can ...

read a story about being helpful.







Lesson 4 **Plants**



- A Watch the video. 🕟
- B Listen, point, and say. (1) 33

- 1 oxygen
- 2 seed

- 4 root
- 5 underground
- C Listen and read. (1) 34



The Parts of a Plant

Its give us food, clothing, and oxygen. The young the last of plants in the world orts. Each part has a in the world orts. Each part has a in the world orts. Plants give us food, clothing, and oxygen. There are over 250,000 kinds of plants in the world Many plants have six parts. Each part has a job to co.

Seeds

Seeds come in manu sl seeds are in the earth, they grow and become new plants.

Roots

The roots of a plant usually grow underground. They take in food and water for the plant.

The stem grows up from the roots and helps the plant to stand. It stores food and brings water to other parts of the plant.

Leaves

Leaves grow out of the stem. They use the sun to make food for the plant.

Flowers

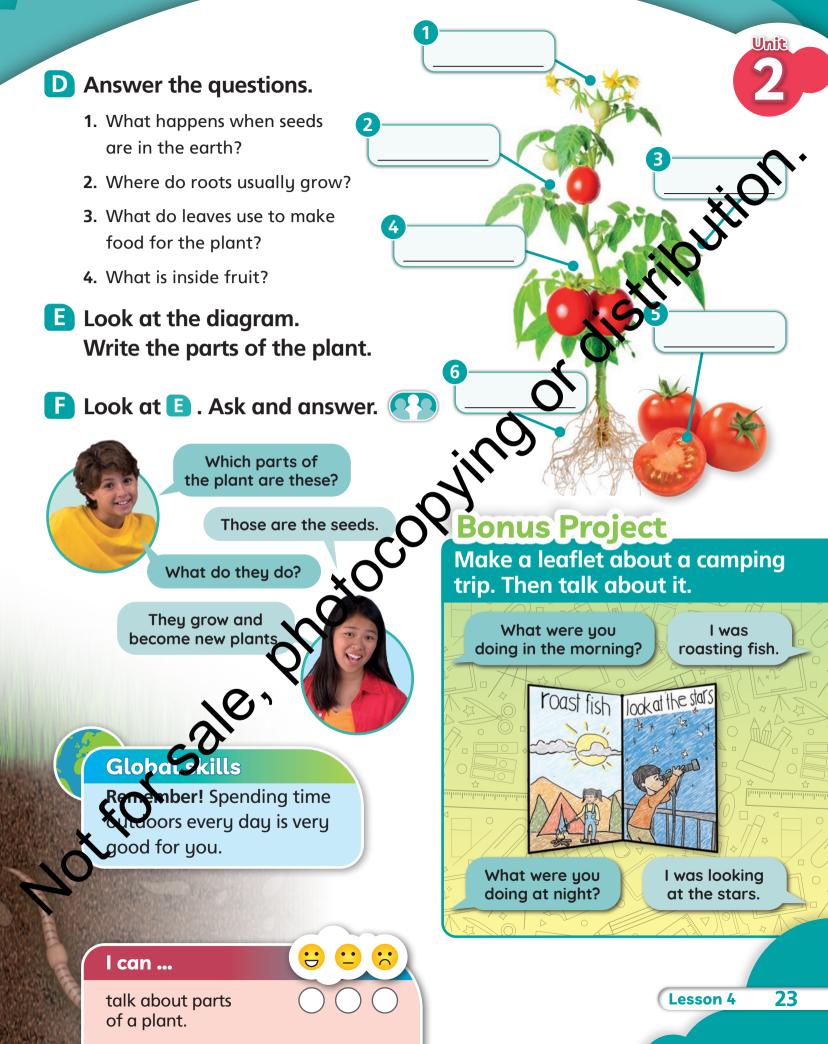
Many flowers are colorful. They help the plant to make seeds.

Fruit

Some plants grow fruit, which have seeds in them. Apples, oranges, and tomatoes are all fruit.









A Listen, check (🗸) , and write. 🜒 🕕















1 find <u>animal tracks</u>















look





1. What was the girl doing in the morning? She was exploring a co



2. What was the boy doing in ne afternoon?



3. What was Morploing when she saw the deer?





4. Who were you doing when I arrived?



I can talk about ...

being in the woods. making camp. plants.



Volue

I can be helpful.

A Listen and read. (1) 36



How Scouting Started

In 1908, Robert Baden-Powell was working in England when he wrote a book called Scouting for Boys. When boys and girls read it, many of them wanted to become scouts. The book showed them how to be safe and confident in the woods. The learned how to camp, hike, and find animal tracks. They a learned how to identify trees and build a campfire. Today, are many groups in 218 countries. They teach camping, sports, and many other activities. Scouting is now over or exum years old, and more young people become scounk



Stalls Tip

Scan the reading for names of activities.

B Read and write.

- 1. When did Robert Baden-Powel Scouting for Boys?
- 2. How many countries have g groups.
- 3. How old is Scouting?

Listen and numbel









Talk with your partner.



- 1. What do you do when you go camping or hiking?
- 2. Are you in a scout group? Would you like to be a scout?

Flyers

Practice 1 Listening



B Look at the pictures. Find six differences.





Reading and Writing

Look and read. Choose the correct words and write them on the lines. There is one example.

Example

You can watch this at the theater.

- 1. This is a material from China.
- 2. You can ride on this at a funfair.
- 3. These shine in the sky at night.
- 4. You can sleep in this when you go camping.
- 5. You can use this to see in the dark.



a roller coaster

a campfire silk

a play

PRead the conversation and choose the best answer. Write a letter (A-G) for each answer. You do not need to use all the letters.

There is one example.

Example



Jenny: Where did you go on vacation?



Jenny: Oh! Did you stay in a hotel?



Jenny: Do you like camping?



Jenny, Nid you cook on a campfire?



Jenny: What did you do every day?



Tom:



Tom: ____



Tom: ____



Tom: ____



Tom: ____

- A. Yes, I love it! It's fun to sleep in a tent.
- Sometimes. But we usually ate in restaurants.
- C. We went to the beach. It was amazing!
- **D.** No, it wasn't. It was sunny every day.
- **E.** No, we didn't. We camped near the beach.
- **F.** Yes, we all wore shorts and T-shirts every day.
- **G.** I surfed on the water, and I read books on the beach.