



© Oxford University Press. Copying, editing, printing and scanning outside of agreed terms is strictly prohibited.

Lesson 2

Go Charlie!

1 Listen and read.



What can Charlie do? Act it out.















- 2 Listen and repeat. Underline the questions and answers in the story.
- 3 Read and match. Ask and answer.



Can she skateboard?

No, she can't.



Can he play tennis?

• Yes, she can.



Can she surf?

Yes, he can.



Can he play baseball?

No, he can't.



Find a blue T-shirt in the story. Draw what's on it. Now go to page 135.

Lesson 3

Listen and repeat.



What's your favorite activity?









Listen and number.



Listen again and say the names.









Find, circle, and write.



ildtakephotoskovinakevideoskanitestories/antarowpictureshos

© Oxford University Press. Copying, editing, printing and scanning outside of agreed terms is strictly prohibited.

Learn Grammar



Charlie, can you draw pictures?

Can you make videos? Yes, I can!



Listen and repeat.



Listen and make a \checkmark or an \times for Joe. 5



Ask and answer about you.









Listen and sing.





Watch!

Sonq!





Tell me, tell me. Can Kate surf? Let's make a video! Oh, oh! No, no, no. No, she can't. Don't make a video! No, no! Tell me, Kate. Can you skateboard? Let's make a video! Is that OK? Yes, I can. Oh yes, I can. Let's make a video. That's OK!

Tell me, tell me. Can Spike rock climb? Let's make a video! Oh, oh! No, no, no. No, he can't. Don't make a video! No, no! Tell me, Spike. Can you ride a bike? Let's make a video! Is that OK? Yes, I can. Oh yes, I can. Let's make a video. Yeah, OK!



Lesson 4

Look. Which picture is the text about?









Read and listen.



Try this! Put your fingers on your arm. This is your pulse.





beat

Look at the clock. Can you count the **beats** for 15 **seconds**?

Write the number.



Science

Can you do the math?

That's your heart rate per **minute**.



Now run for two **minutes**. Count your pulse again.

Is it the same or different?



minutes

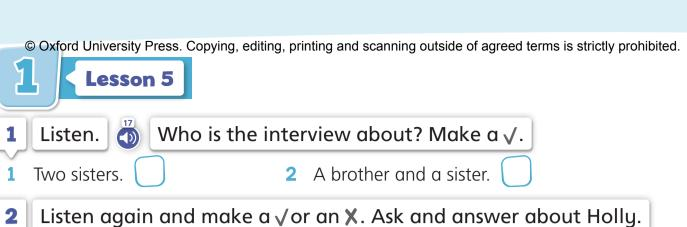
- Read and correct the mistakes.
- Put your fingers on your foot.

arm

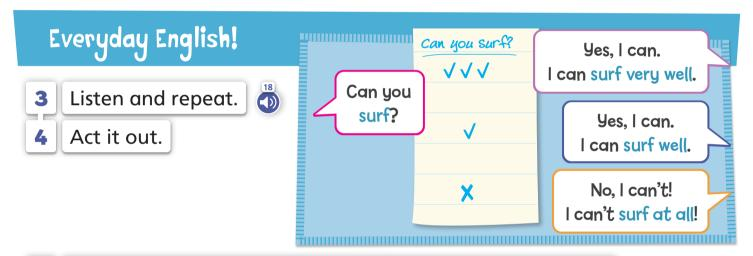
Count your pulse for 20 seconds.

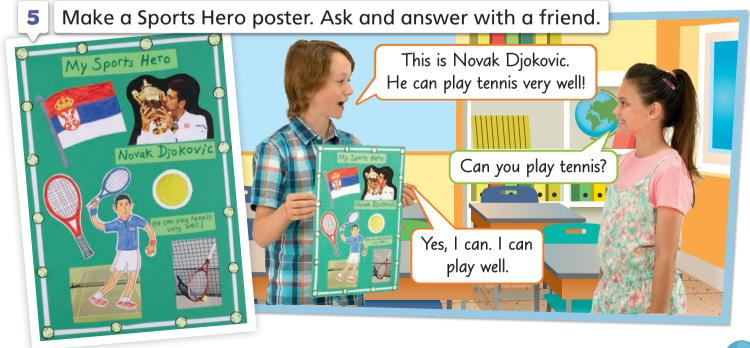
- Now run for five minutes.
- Count your fingers again.____
- Do the Pulse Rate Experiment.











Lesson 6



Read and listen. What's Amelia's favorite sport?

An interview with Amelia Angel – **BMX** superstar! By Stella





Stella: Hi, Amelia! How are you?

Amelia: Fine, thank you!

Stella: Let's talk about sports. Can you surf?

Amelia: Yes, I can. I can surf very well!

Stella: Great! Can you skateboard?

Amelia: Yes, I can. I can skateboard very well.

Stella: And can you play tennis?

Amelia: No, I can't. I can't play tennis at all.

Stella: And what's your favorite sport?

Amelia: BMXing! I love it.

Stella: Of course! Amelia is our BMX champion!



Our Values

Stella says:

"We can all do sport! Find a new sport you can do!"

What can Amelia do? Read again and make a √, an x, or write? for don't know.























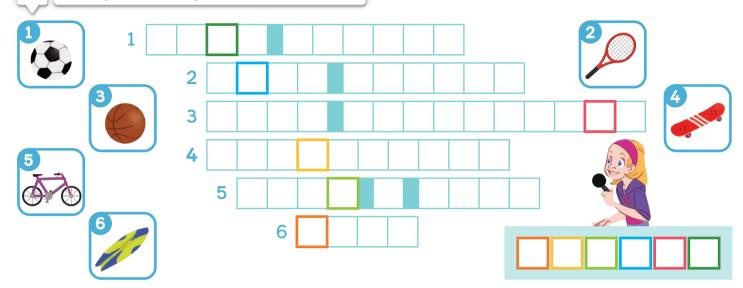


What sport can you try? Go to the Values chart on page 134.



Review

1 Complete the puzzle. Who is it?



2 Write the words in order. Answer using *Yes, I can.* or *No, I can't*.

- 1 tennis? play you Can
- 2 you Can surf?
- 3 you Can volleyball? play
- 4 baseball? Can you play

3 What can Joe do? Look and write.

-; Ċ ;-	Ω	♦	00	9	≈	ſ	Ω	\$	9	(A)	Δ	Ω	¥		
C			h		S	k		t		b	0		r	d	?

X	9	≈		00	9	-; Ċ :-	Ω	♦	
Υ			,		е		а	n	